
Private Fund Secondaries: Liquifying Illiquid Investments

WEBINAR June 28, 2023

PitchBook: The leading resource for public and private market analysis



Relevant Reports



<u>The Evolution of Private</u> <u>Market Secondaries</u> (analyst note)





<u>Global Fund Performance</u> <u>Report</u>



<u>Global Private Market</u> <u>Fundraising Report</u>

Relevant Reports







2022 Annual European PE Breakdown



SInsperity J.P.Morgan ARDENTONS

#PitchBook NVCa

Venture

Monitor

-1-



2022 Annual European Venture Report

Today's panelists and moderator



Kevin Dunwoodie Partner Pantheon



Faris Elrabie Managing Director Greenhill



Aaron Daley Assistant Senior Investment Officer WA State Investment Board



Juliet Clemens Fund Strategies Analyst PitchBook

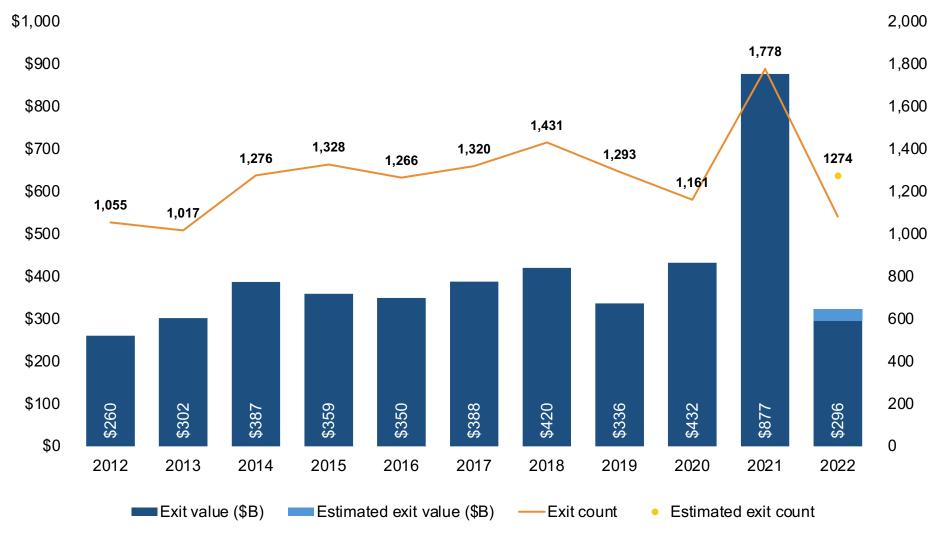
2022 Secondary Market Overview



US PE exit values declined by roughly 66% between 2021 and 2022

PitchBook

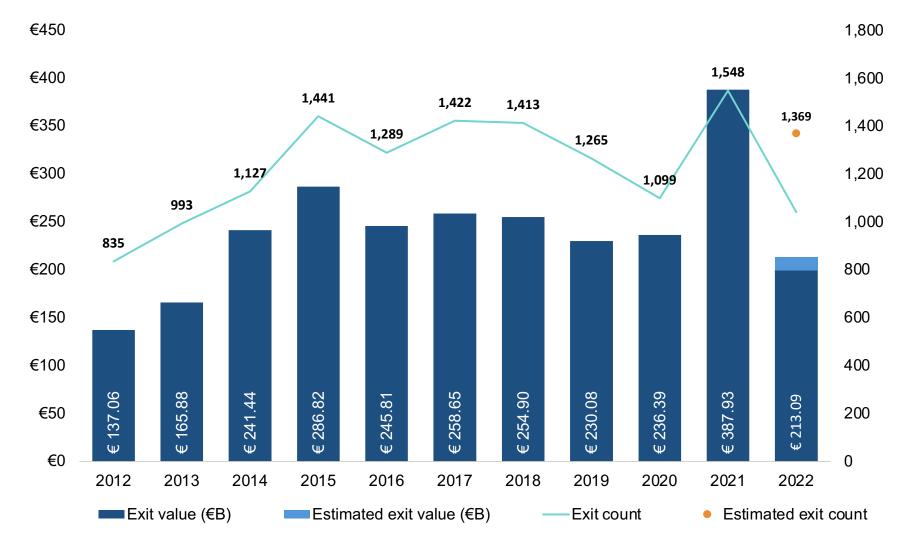
US PE exit activity



Source: PitchBook | Geography: US *As of 12/31/2022

European PE exit value declined by around 45% between 2021 and 2022

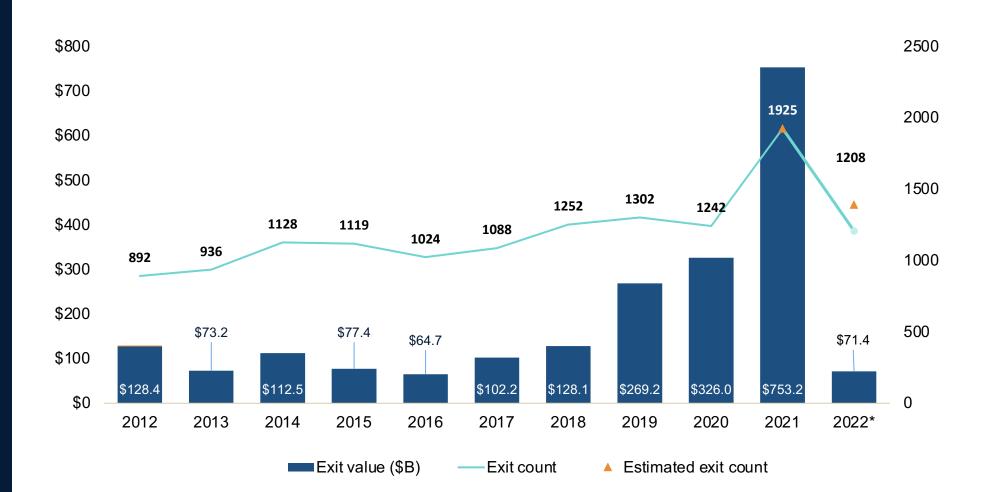
European PE exit activity



Source: PitchBook | Geography: Europe *As of 12/31/2022

US VC exit value dropped by about 90% between 2021 and 2022

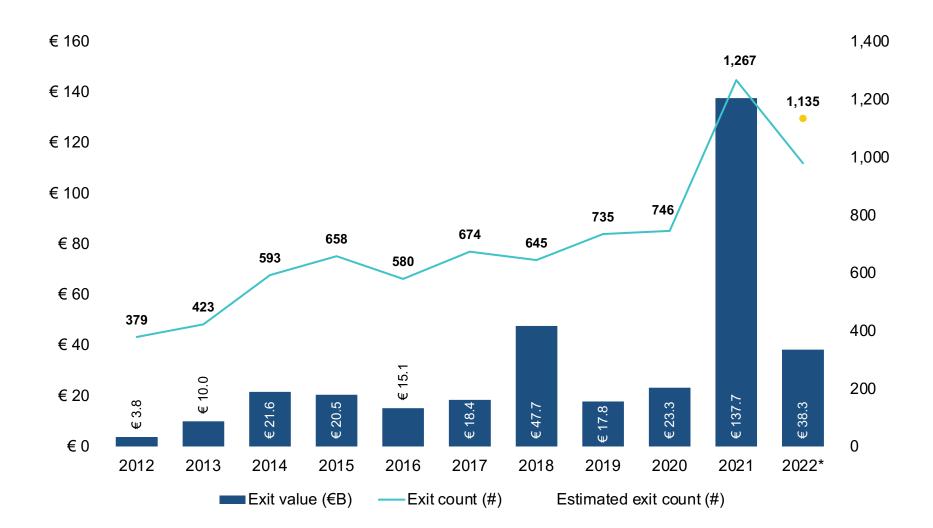
US VC exit activity



Source: PitchBook | Geography: US *As of 12/31/2022

European VC exit value dropped by around 70% between 2021 and 2022

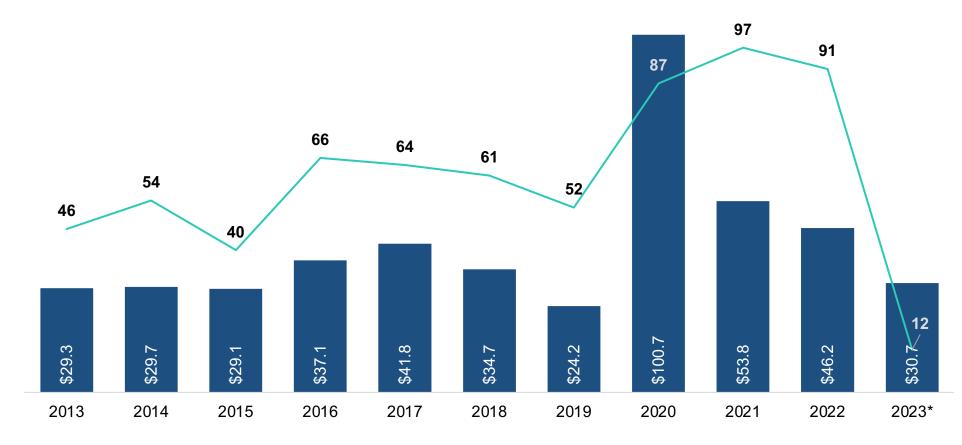
European VC exit activity



Source: PitchBook | Geography: Europe *As of 12/31/2022

Just one quarter into 2023, secondaries fundraising has hit \$30.7 billion, over two-thirds of 2022's annual total

Secondaries fundraising



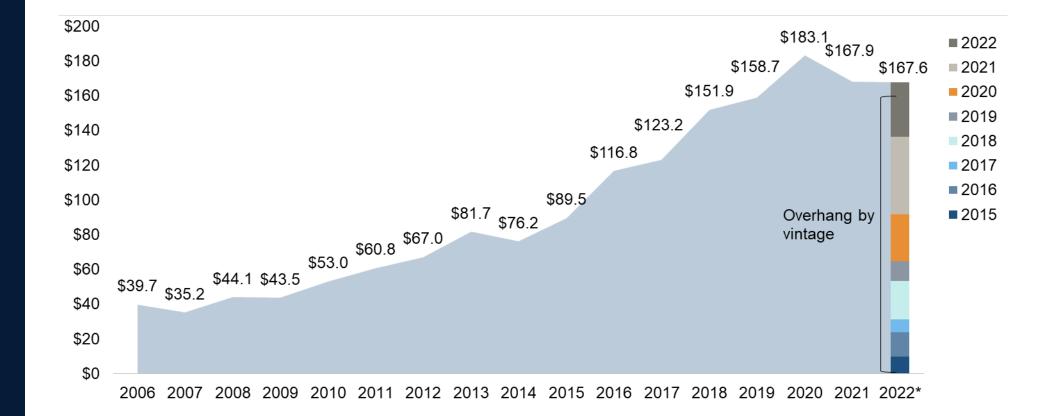
Capital raised (\$B)

—Fund count

Source: PitchBook | Geography: Global *As of 12/31/2022

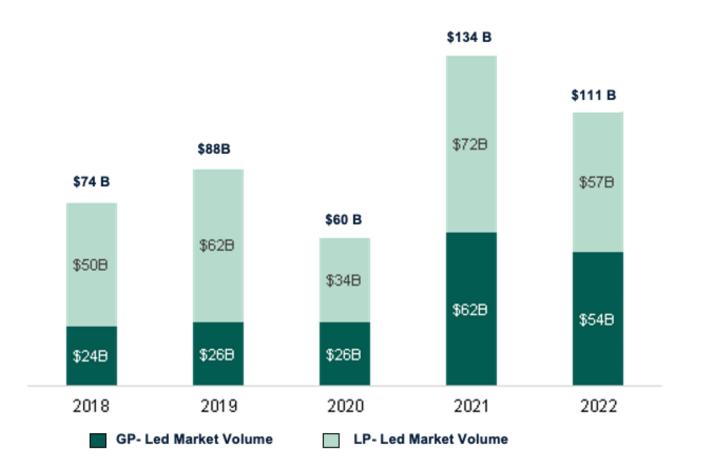
Secondaries dry powder (\$B) by vintage

Cumulative capital overhang for secondaries stands at close to \$170 billion, according to the latest data



Source: PitchBook | Geography: Global *As of 09/30/2022

Secondary Market Volume – LP-led vs. GP-led

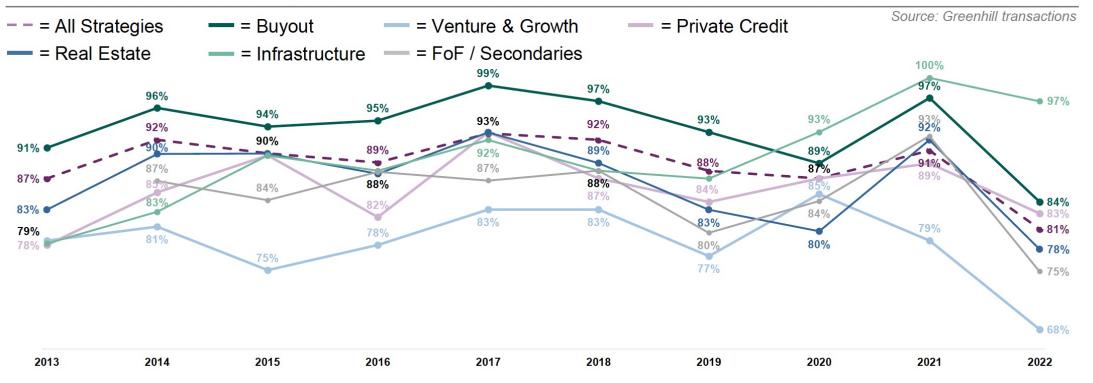


2022 had the second-highest amount of volume on record

Source: Greenhill estimates

Secondary Market Pricing in LP-led deals

Fig. 4. Historical secondary pricing (% of NAV)





Additional Resources

- Institutional Limited Partners Association (ILPA) Continuation Fund Guidance: <u>https://ilpa.org/continuation-funds/</u>
- If you have interest in reading Greenhill's latest secondary market report, please email <u>faris.elrabie@greenhill.com</u> directly to request a copy
- Pantheon Keynote Interview Split Secondaries
- Pantheon Roundtable Second chances

Upcoming PitchBook Webinars

Wednesday July 12 | 7 am PDT | 10 am ET <u>Has the market retreated to Global Financial Crisis Levels?</u>

Wednesday July 26 | 10 am PDT | 1 pm ET The state of sustainable investing: Investor views on ESG and impact investing

PitchBook Win what's next

US +1 206 623 1986 UK +44 (0) 20 8037 2308