



Contents

		PitchBook Data, Inc.	
Introduction	2	John Gabbert Founder, CEO Adley Bowden Vice President,	
Undergraduate & MBA	3-7	Market Development & Analysis	
Female founders	8-9	Content	
Terrare rounders		Garrett James Black Senior	
Unicorns	10	Manager, Custom Research & Publishing	
		Henry Apfel Data Analyst	
lvy League vs. non-lvy League	11	Contact PitchBook	
		Research	
Serial entrepreneurs	12	reports@pitchbook.com	
Eville	17	Editorial	
Exits	13	editorial@pitchbook.com	
		Sales	
		sales@pitchbook.com	
		Cover design by Caroline Suttie	
		Click here for PitchBook's report methodologies.	

Credits & Contact

Introduction

As summer winds down, the school year's onset is growing uncomfortably close. Whether nostalgia or indifference cloaks memories of schooling, formal education is undeniably one of the most formative periods in any person's life. It is perhaps even more so for those that work in industries that are as human capital-intensive as venture capital. Accurate information is hard to come by in private markets in general, and even more so, arguably, in the realm of startups and their backers. Amid that scarcity, relationships are even more critical. Tapping networks remains perhaps the most trusted recourse to finding not only the right people with whom to launch a new venture, but also the right providers of needed capital. And thanks to demographics, biases and more, the people you went to university or graduate programs with remain a key component in your network. The evidence of the power of such networks is clear in the following pages, as we rank multiple university programs by their production of entrepreneurs that have gone on to raise a round of venture funding. We include multiple criteria and also delineate between undergraduate and MBA programs, the better to illustrate how such networks remain key even at smaller programs. Of course, it is important to note that the types and reputation of certain programs will also draw in the types of people that go on to launch startups, thus skewing trends to a certain degree. However, that is why we also provide a handy tally of shifts in rankings, as thereby it is easier to see just how much certain schools have crept up over the years. One last note: All data in this report is from the start of 2006 through the end of June 30, 2018. We hope you find these rankings intriguing and useful; if you have any questions, please feel free to reach out to reports@pitchbook.com.



Undergrad & MBA

Top 50 undergraduate programs

Rank		University	Entrepreneurs	Companies	Capital raised (\$B)	Vs. 2017 rank
1		Stanford University	1,178	1,015	\$28.84	NC
2	Cal	University of California, Berkeley	1,137	1,012	\$20.78	NC
3		Massachusetts Institute of Technology (MIT)	941	819	\$21.24	NC
4	H	Harvard University	900	799	\$25.35	NC
5	PENN	University of Pennsylvania	838	757	\$15.82	NC
6		Cornell University	750	693	\$20.10	NC
7		University of Michigan	712	638	\$12.07	NC
8	TELANIV UNIVERSITY Pursuing the Unknown	Tel Aviv University	640	531	\$7.91	+1 🛕
9	*	University of Texas	636	582	\$7.70	-1 🔻
10		University of Illinois	526	484	\$9.94	NC



UNDERGRAD & MBA

Rank		University	Entrepreneurs	Companies	Capital raised (\$B)	Vs. 2017 rank
11		Yale University	504	458	\$11.44	NC
12	世田	Princeton University	487	454	\$10.81	+1 🛕
13	Ucla	University of California, Los Angeles (UCLA)	483	458	\$10.16	-1 🔻
14	V	Technion - Israel Institute of Technology	468	395	\$7.20	NC
15		University of Wisconsin	461	411	\$4.84	NC
16	# # #	Columbia University	459	424	\$8.45	-1 🔻
17		Brown University	444	406	\$10.64	NC
18	£	University of Southern California (USC)	431	393	\$8.21	NC
19	See reserved	Carnegie Mellon University	428	375	\$7.18	NC
20		Duke University	415	394	\$8.50	+1
21		University of Waterloo	408	314	\$7.36	-1 🔻
22	W	University of Washington	383	337	\$5.72	+1 🛕
23	Y	Brigham Young University	381	300	\$6.25	+1 🛕
24	WYU NYU	New York University	379	351	\$4.81	-2 Y
25		Dartmouth College	367	327	\$6.77	NC



UNDERGRAD & MBA

JNDER	GRAD & I	MBA				
Rank		University	Entrepreneurs	Companies	Capital raised (\$B)	Vs. 2017 rank
26		University of California, San Diego	349	330	\$5.73	NC
27	P	University of Colorado	348	323	\$5.22	NC
28	V	University of Virginia	335	316	\$4.90	+1 🛕
29		McGill University	330	304	\$7.06	+3 🛕
30(T)		University of Maryland	325	301	\$3.81	-2 🔻
30(T)		Northwestern University	325	302	\$6.46	-1
32	***	University of Toronto	321	285	\$6.57	-1
33		Pennsylvania State University (Penn State)	318	290	\$4.44	NC
34	MONTHS CHIPTERITY	Boston University	315	303	\$7.47	NC
35	J	Hebrew University	304	268	\$4.31	NC
36	57	Purdue University	301	282	\$3.70	+1
37		Georgia Institute of Technology	301	265	\$4.50	-1
38	(1 N)	University of North Carolina	264	246	\$3.80	+2
39	G	Georgetown University	263	253	\$4.33	-1
40	UCSB	University of California, Santa Barbara	259	242	\$7.47	-2
41		State University of New York (SUNY)	254	248	\$3.35	Not ranke
42	Ψ	Indiana University	252	236	\$2.95	NC
43		University of Massachusetts	251	239	\$3.83	-2
44		Tufts University	240	230	\$3.77	-1
45		University of California, Davis	236	225	\$2.93	-1
46	祭 V 画 Ind	Trinity College	232	212	\$3.26	+2
47		University of Minnesota	231	213	\$3.69	-1
48	Registration of the same	University of Florida	230	208	\$1.91	-2
49	UBC	University of British Columbia	224	186	\$1.66	NC
50	OHOSTATE	Ohio State University	218	198	\$2.45	-6



UNDERGRAD & MBA

Top companies by capital raised, undergraduate programs

Rank		University	Top five companies
1		Stanford University	Snap; Solyndra; DoorDash; Opendoor; Guardant Health
2	H	Harvard University	Coupang; Cloudera; Affirm; Zenefits; BabyTree
3		Wuhan University	Didi Chuxing; Xiaomi Technology; Lime; Mobvoi; Klook
4		Beijing University of Chemical Technology	Didi Chuxing; Didi Dache; VANCL; NewBornTown; EpimAb Biotherapeutics
5	(Att)	MIT	Oscar; Dropbox; Human Longevity; Ginkgo Bioworks; Allogene Therapeutics
6	Cal	UC Berkeley	Cloudera; Zynga; DoorDash; Machine Zone; Auris Health
7		Cornell University	Lyft; Moderna Therapeutics; Compass; Adaptive Biotechnologies; Scopely
8	PENN	University of Pennsylvania	Snapdeal; Zynga; Fuze; Flatiron; Wheels Up
9		Tsinghua University	Meituan-Dianping; Royole; Meituan; Tujia; Face++
10		University of Calgary	Uber; Expa Labs; Civitas Therapeutics; Luca Technologies; Marble Security
11		University of Michigan	Groupon; Vir Biotechnology; 23andMe; Wheels Up; Uptake
12	Y	Yale University	Pinterest; Dataminr; 23andMe; MongoDB; CODA Energy
13		Princeton University	Jet; Cabify; Leaf Group; AppNexus; Nubank
14		Brown University	GO-JEK; Acerta Pharma; Scopely; Funding Circle; MongoDB
15	Ucla	UCLA	BrightSource Energy; Vir Biotechnology; BabyTree; Scopely; Leaf Group
16	<u> </u>	University of Illinois	Grail (Biotechnology); Avant; Affirm; Desktop Metal; C3 IoT
17		University of Chicago	Grab; Pinterest; Deliveroo; Signifyd; fuboTV
18		Duke University	DraftKings; Radiology Partners; Harry's (Personal Products); Scopely; Zalora
19		Columbia University	DraftKings; Compass; Human Longevity; Celularity; MediaMath
20	ş	USC	GO-JEK; Instacart; Careem; Lookout; Moda Operandi
21	TEL AVIV UNIVERSITY Parsuing the Soltown	Tel Aviv University	Houzz; Signifyd; BlueVine; Trax Image Recognition; Next Insurance
22	1	University of Texas	Zalora; Freshworks; Casper (Home Furnishings); Niantic; Apollo Endosurgery
23(T)	ÜČŠB	UC Santa Barbara	Lyft; The Honest Company; 10x Genomics; Dreamlines; Lucky Group
23(T)	DOSTES GATEROTT	Boston University	GO-JEK; Prysm; Credit Karma; ClassPass; Evernote
25		University of Waterloo	Wish; Instacart; Kuaidi Dache; Databricks; Netskope
			Saurea Ditch Paak



UNDERGRAD & MBA Top 25 MBA programs

Rank		University	Entrepreneurs	Companies	Capital raised (\$B)	Vs. 2017 rank	Top five companies by VC raised
1	Н	Harvard University	1,310	1,186	\$39.38	NC	Grab; GO-JEK; Grail (Biotechnology); Katerra; Zynga
2		Stanford University	861	775	\$22.66	NC	SoFi; Compass; Sea; DoorDash; Cabify
3	PENN	University of Pennsylvania	720	638	\$24.23	NC	Meituan-Dianping; Dianping.com; Deliveroo; Jet; Adaptive Biotechnologies
4	INSEAD The Business School for the World*	INSEAD	489	439	\$9.80	NC	Houzz; TransferWise; Zalora; Prodigy Finance; PolicyBazaar
5		Northwestern University	481	449	\$6.62	NC	Lazada Group; Nubank; Fastly; Westwing Home & Living; Kaminario
6	(Agr)	MIT	478	418	\$8.96	+1 🙏	Rocket Internet; Lazada Group; HelloFresh; Foodpanda; Desktop Metal
7		Columbia University	464	432	\$7.54	-1 🔻	Compass; Vroom; Betterment; Rubius Therapeutics; Grofers
8		University of Chicago	439	396	\$7.05	NC	Vir Biotechnology; Zalora; Sapphire Energy; Juno Therapeutics; EVA Automation
9	Cal	UC Berkeley	372	339	\$6.65	NC	51credit; Lime; Netskope; Niantic; RetailNext
10	NYU	New York University	270	263	\$4.16	+1 🛦	Lazada Group; Scopely; Violin Systems; Illumio; Sprinklr
11	Ucla	UCLA	268	253	\$4.79	-1 🔻	Radiology Partners; The Honest Company; Future Finance; One Kings Lane; Fulcrum BioEnergy
12	London Business School	London Business School	236	215	\$2.95	NC	Immunocore; LendingClub; iNDEXX Markets; WorldRemit; Nexeon
13	TEL AVIV UNIVERSITY Porsising the Unknown	Tel Aviv University	233	221	\$3.78	NC	Houzz; BlueVine; IronSource; Stratoscale; Gigya
14	1	University of Texas	171	153	\$1.69	NC	Spredfast; AirStrip; Carrick Therapeutics; Xenex Disinfection Services; Datameer
15		University of Michigan	157	146	\$1.58	NC	Ayla Networks; Autekbio; TLV Partners; Craftsy; Wimdu
16		Babson College	152	135	\$1.91	+1 🙏	Biocartis; Tenable; Rethink Robotics; Windeln.de; SI-BONE
17		Duke University	150	147	\$1.44	-1 💙	EndoChoice; BAROnova; Tiger Connect; RentMineOnline; Atox Bio
18	Ð	USC	134	130	\$1.82	NC	Bird; Sauce Labs; Zoomcar; Lucky Group; Hollar
19		Cornell University	125	121	\$2.46	NC	Crius Energy Trust; Solaria; Workday; Farmer's Business Network; Zibby
20	OXFORD	University of Oxford	108	87	\$1.99	+1 🙏	Rocket Internet; Collective Health; Off Grid Electric; M-Kopa; Seedrs
21(T)	Y	Yale University	103	95	\$1.63	NC	Jana Small Finance Bank; Privateer Holdings; AltSchool; Bread Operations; Modernizing Medicine
21(T)		Dartmouth College	103	97	\$2.40	-1 💙	Compass Therapeutics; Rappi; Alector; Renewable Energy Trust Capital; Poshmark
23	V	University of Virginia	97	91	\$1.28	+1 🙏	CarTrade.com; LendStreet; EdgeConneX; X4 Pharmaceuticals; Gainspeed
24	P	Pepperdine University	96	92	\$1.78	+1 🙏	Stemcentrx; Alteryx; Smart Wires; Xirrus; Acorns
25	White of the state	Carnegie Mellon University	96	86	\$1.55	-2 Y	Hyla Mobile; LendingHome; Dynamics; Rakuten Aspyrian; Knopp Biosciences
							Source: PitchBook



Female founders

Top 20 undergrad programs

Rank		University	Entrepreneurs	Companies	Capital raised (\$B)	Vs. 2017 ranks	Top five companies by VC raised
1		Stanford University	162	154	\$2.03	NC	Sunrun; One Kings Lane; Revel Systems; EtaGen; Shift Technologies
2	H	Harvard University	121	117	\$2.80	NC	Nextdoor; Gilt Groupe; Medallia; Rent the Runway; Silk Road Medical
3	Cal	UC Berkeley	118	118	\$1.57	NC	Sapphire Energy; One Kings Lane; Quantenna Communications; Terra Bella; Millendo Therapeutics
4	PENN	University of Pennsylvania	112	108	\$0.89	NC	Cloud Sherpas; uBeam; Brandless; Daily Harvest; FS Card
5		Cornell University	96	94	\$1.09	NC	Branch (platform); Vlocity; MyoKardia; Ador; Plated
6	NYU	New York University	93	92	\$0.76	NC	Thrive Market; Refinery29; Equidate; Catchpoint; Parachute Home
7	OF THE REAL PROPERTY.	MIT	82	81	\$1.48	NC	Humacyte; ClassPass; ezCater; Kyruus; Science 37
8	Y	Yale University	79	78	\$1.60	+1 🛦	23andMe; Rent the Runway; Good Eggs; Spark Therapeutics; Lyra Health
9		University of Michigan	78	71	\$0.48	-1 💙	ShopKeep; Minted; GoSpotCheck; Keep Holdings; Invision (Advertising Sales Solutions)
10	*	University of Texas	76	75	\$0.48	+2	Celmatix; Civitas Learning; Brit + Co; Infrastructure Networks; Liquid Light
11	Ucla	UCLA	68	68	\$1.00	NC	Kabam; ElectroCore; Off Grid Electric; Cortexyme; Atreca
12	BROWN	Brown University	66	65	\$0.86	-2 🔻	CommonBond; Revolution Foods; True Fit; Away; Analyte Health
13	######################################	Columbia University	64	63	\$0.51	NC	Joyus; Complete Entertainment Resources Group; ZappRx; Autoquake; AiCure
14	H	Princeton University	58	55	\$0.51	+1 🛦	Aclaris Therapeutics; Upgrade (US); Julep; AltaRock Energy; Verge Genomics
15	ş	USC	54	52	\$0.72	-1 💙	Moda Operandi; TeleSign; Madison Reed; Dstillery; Clique Brands
16		Northwestern University	51	50	\$1.08	NC	Outcome Health; Gossamer Bio; Maiyet; Anokion; Joya (Communications)
17	## W	McGill University	51	50	\$0.46	NC	Cloudflare; VarageSale; Jumia House; Laurel & Wolf; P2Binvestor
18	<u>ILLIWOIS</u>	University of Illinois	48	48	\$0.51	NC	PharmaCannis; Nodality; Landmark Health; Bamboo Therapeutics; Fetch Robotics
19	W	University of Washington	47	45	\$0.48	NC	Evidation; Vineti; PopSugar; Modumetal; Trilogy International Partners
20		Duke University	46	45	\$0.58	NC	Semma Therapeutics; Translate Bio; Ipsy; The Muse; Fluxx



Top 20 MBA programs

Rank		University	Entrepreneurs	Companies	Capital raised (\$B)	Vs. 2017 ranks	Top five companies by VC raised
1	H	Harvard University	220	220	\$8.46	NC	Grab; Nextdoor; Moda Operandi; Gilt Groupe
2		Stanford University	132	132	\$2.29	NC	Sunrun; Medallia; Castlight Health; Zola; Branch (platform)
3	PENN	University of Pennsylvania	84	84	\$1.37	+1 🛦	HelloFresh; CommonBond; Translate Bio; Trevena; Glooko
4	(p)	Columbia University	79	79	\$0.66	-1 🔻	Away; Outfittery; Daily Harvest; Jabong; Ellevest
5	(Act)	MIT	68	68	\$0.56	NC	Spring; Kyruus; GreenLight Biosciences; FINsix; Arctic Sand
6		Northwestern University	56	56	\$0.64	NC	Nubank; High Fidelity; ClearStory Data; Plum Organics; Fexy
7(T)		University of Chicago	45	45	\$0.70	+1 🛦	Sapphire Energy; Neos Therapeutics; defi SOLUTIONS; Bamboo Therapeutics; MedAvante
7(T)	INSEAD The Business School for the World*	INSEAD	45	45	\$0.66	NC	Zalora; Bluestone; Seedcamp; HalioDx; Eden (Office Management Platform)
9	Cal	UC Berkeley	36	36	\$0.69	NC	Renew Financial; Revolution Foods; Revolution Foods; Indiegogo; Cuyana
10	Ucla	UCLA	28	28	\$0.79	NC	One Kings Lane; One Kings Lane; iPinYou Interactive; Lung Biotechnology; Histogen
11(T)	London Business School	London Business School	26	26	\$0.22	NC	Adaptimmune Therapeutics; Topia; POPxo; ZestMoney; Options Away
11(T)	NYU	New York University	26	26	\$0.09	+1 🙏	DangDang; YogaSmoga; ThirdChannel; Cupcake Digital; Krush
13		University of Michigan	25	25	\$0.07	NC	Beckon; 1776; Edblox; The Guildery; BluDiagnostics
14	ÖXFÖRD	University of Oxford	17	17	\$0.19	+2 🛦	Off Grid Electric; Connect (Communication Software); Quipper; Perceptln; EastMeetEast
15	P	Pepperdine University	15	15	\$0.09	+3 🛦	Serena & Lily; Joylux; Kenzen; IntroNetworks; UpMo
16(T)	1	University of Texas	14	14	\$0.13	NC	Beauty Trend; SailPoint Technologies; BlueAvocado; BeatBox Beverages; Breker Verification Systems
16(T)	Ş	USC	14	14	\$0.12	-1 🔻	Maiyet; TissueTech; Hixme; Fellow Robots; Embrace io
18		Cornell University	13	13	\$0.05	-4 🗡	Navigating Cancer; Tripda; HealthCrowd; Lovevery; Visbit
19(T)	W	University of Washington	11	11	\$0.06	Not ranked	Vineti; EmergingMed; Goblinworks; Strix Leviathan; NQuiry
19(T)		Yale University	11	11	\$0.08	NC	Semprae Laboratories; Vapogenix; Pathbrite; Saphlux; GestVision
19(T)	ENG	ESADE Business School	11	11	\$0.01	NC	Agroptima; NANOGAP; Iproteos; VIBEffect; iSalud Health Services

#PitchBook

Unicorns

Top undergrad programs

Rank		University	Entrepreneurs	Companies	Capital raised (\$B)	Vs. 2017 rank
1	\$	Stanford University	24	18	\$7.6	+1
2	H	Harvard University	16	15	\$6.7	-1
3		MIT	13	9	\$3.8	+3
4	Cal	UC Berkeley	10	9	\$4.8	NC
5(T)	ıtlındis	University of Illinois	8	6	\$3.6	Not ranked
5(T)	Ucla	UCLA	8	8	\$1.7	Not ranked
5(T)	\mathbf{Y}	Yale University	8	6	\$3.4	+1
5(T)	M	University of Michigan	8	6	\$2.5	+4
5(T)	43	Cornell University	8	7	\$8.5	-2
5(T)	*	Princeton University	8	7	\$2.4	+4
11(T)	lacktriangle	Brigham Young University	7	5	\$1.6	NC
11(T)		Tsinghua University	7	6	\$9.9	Not ranked

Source: PitchBook *As of June 30, 2018

Top MBA programs

Rank		University	Entrepreneurs	Companies	Capital raised (\$B)	Vs. 2017 rank
1	H	Harvard University	24	19	\$15.1	NC
2	\$	Stanford University	19	13	\$6.5	NC
3	PENN	University of Pennsylvania	13	10	\$11.8	NC
4	INSEAD The Business School for the World*	INSEAD	10	9	\$2.9	NC
5(T)	Cal	UC Berkeley	4	3	\$1.1	Not ranked
5(T)		MIT	4	4	\$2.3	NC
5(T)		New York University	4	4	\$1.5	-1
8		Columbia University	3	2	\$1.0	+1
9(T)	TIL ANY OWNERSTY Paradra the Changes	Tel Aviv University	2	2	\$0.7	+1
9(T)	CEIBS FREEZIJES	China International Business School	2	2	\$3.6	+1
9(T)	Ucla	UCLA	2	2	\$0.3	+1
9(T)	A	Northwestern University	2	2	\$1.1	Not ranked
9(T)	WASH	Washington University	2	1	\$0.3	+1
9(T)	P	Pepperdine University	2	2	\$0.6	+1

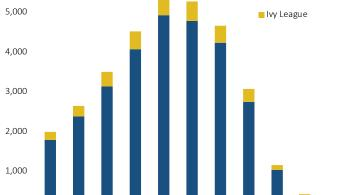


lvy League vs. non-lvy

Undergraduate

Company count

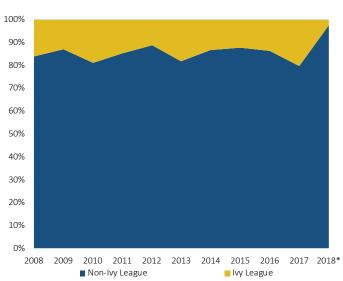
6,000 ■ Non-Ivy League 5,000



2008 2009 2010 2011 2012 2013 2014 2015 2016 2017 2018*

Source: PitchBook *As of June 30, 2018

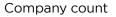
Capital raised (\$B)

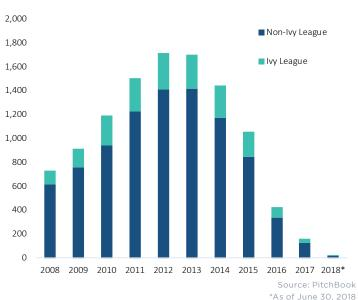


Source: PitchBook *As of June 30, 2018

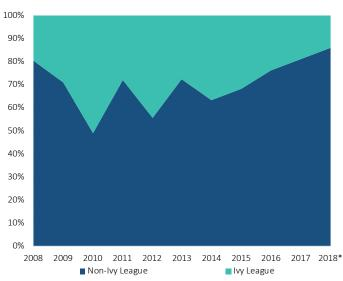
MBA

0





Capital raised (\$B)





Serial entrepreneurs

Methodology: Our definition of serial founder is an entrepreneur who founded two or more separate companies that garnered a first round of venture financing within the timeframe specified earlier—January 1, 2006 to June 30, 2018. In the tables below, you'll note that some capital raised amounts are blank. That is because the round amount is unknown at this point in time.

Top 15 undergrad programs

Capital Rank University Entrepreneurs Companies raised (\$B) Stanford 1 179 172 \$5.0 University 2 **UC** Berkeley 168 162 \$5.4 3 MIT 154 148 \$7.1 University of 4 \$5.2 137 133 Pennsylvania Harvard 5 133 127 \$4.6 University \$2.5 6 Yale University 105 99 7 Cornell University 100 \$4.6 University of 95 8 99 \$3.7 Michigan 9 Tel Aviv University 88 84 \$1.7 UCLA 10 84 84 \$2.6 11 **Duke University** 79 79 \$2.1 Princeton 12 75 73 \$2.7 University University of 13 66 64 \$2.3 Illinois University of 14 63 60 \$1.2 Texas University of 15 60 55 \$1.7 Washington

Source: PitchBook *As of June 30, 2018

Top 15 MBA programs

Rank	University	Entrepreneurs	Companies	Capital raised (\$B)
1	Harvard University	206	190	\$7.8
2	Stanford University	167	154	\$4.2
3	University of Pennsylvania	105	101	\$3.2
4	MIT	87	85	\$4.4
5	INSEAD	74	69	\$2.9
6	University of Chicago	57	53	\$1.8
7	Northwestern University	53	53	\$0.8
8	Columbia University	52	52	\$1.1
9	UC Berkeley	46	46	\$0.6
10	UCLA	29	29	\$0.7
11	University of Texas	27	27	\$0.7
12	New York University	23	23	\$0.5
13	Babson College	20	20	\$0.2
14	Duke University	20	20	\$0.3
15	University of Virginia	19	19	\$0.2
			Course	. DitchBook



Exits

Top undergrad programs

Rank	University	Entrepreneurs	Companies	Capital raised (\$B)
1	Stanford University	276	239	\$37.93
2	University of California, Berkeley	235	203	\$8.61
3	Massachusetts Institute of Technology (MIT)	195	169	\$10.87
4	Cornell University	149	134	\$6.83
5	Harvard University	143	129	\$7.08
6	University of Pennsylvania	133	118	\$6.76
7	University of Michigan	131	116	\$8.16
8	Tel Aviv University	118	99	\$7.28
9	Carnegie Mellon University	96	80	\$6.47
10	University of Illinois	92	83	\$2.97
11	Technion - Israel Institute of Technology	91	75	\$5.77
12	University of California, Los Angeles (UCLA)	86	79	\$4.24
13	University of Texas	85	79	\$1.45
14	Columbia University	80	73	\$2.91
15	Princeton University	78	76	\$7.32

Source: PitchBook *As of June 30, 2018

Top MBA programs

Rank	University	Entrepreneurs	Companies	Capital raised (\$B)
1	Harvard University	247	228	\$14.62
2	Stanford University	179	156	\$8.54
3	University of Pennsylvania	133	116	\$16.81
4	Massachusetts Institute of Technology (MIT)	84	73	\$4.32
5	INSEAD	75	67	\$3.24
6	Northwestern University	69	67	\$4.16
7	University of California, Berkeley	68	62	\$2.34
8	University of Chicago	58	52	\$3.37
9	Columbia University	55	52	\$1.58
10	University of California, Los Angeles (UCLA)	49	44	\$2.39
11	Tel Aviv University	39	38	\$2.88
12	New York University	32	31	\$3.30
13	London Business School	32	28	\$1.71
14	University of Michigan	24	20	\$0.48
15	Cornell University	23	22	\$2.00

in any form or by any means—graphic, electronic, or mechanical, including photocopying, recording, taping, Inc. Contents are based on information from sources believed to be reliable, but accuracy and completeness cannot be guaranteed. Nothing herein should be construed as any past, current or future recommendation to buy or sell any security or an offer to sell, or a solicitation of an offer to buy any security. This material does not purport to contain all of the information that a prospective investor may wish to consider and is not to be relied upon as such or used in substitution for the exercise of independent judgment.