

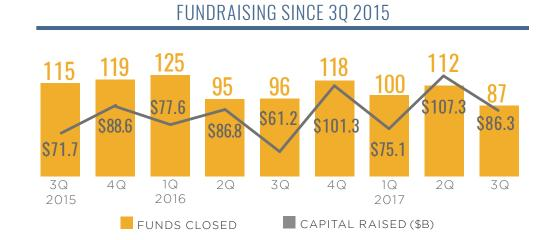
A LOOK AT GLOBAL PE ACTIVITY IN 3Q 2017

USING DATA SOURCED FROM THE PITCHBOOK PLATFORM

GLOBAL PE FUNDS RAISED \$86.3B IN 3Q 2017



\$254.2M MEDIAN \$340M **FUND SIZE**



AVG. MONTHS TO FUND CLOSE

OF FUNDS MET **FUNDRAISING TARGET** 3Q 2017 GLOBAL BREAKDOWN

Funds

North **America** 59

Rest of Europe World

TOP FUND **CLOSINGS** 30 2017

APOLLO INVESTMENT FUND IX BUYOUT S24.7B

BAIN CAPITAL FUND XII BUYOUT S9.4B

PARTNERS GROUP DIRECT EQUITY 2016 BUYOUT €6B

Funds

NEW MOUNTAIN PARTNERS V BUYOUT \$6.15B

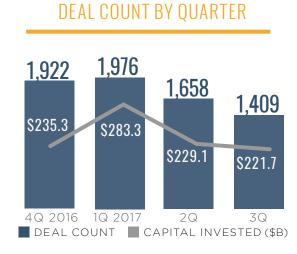
Funds

PitchBook

A LOOK AT GLOBAL PE ACTIVITY IN 3Q 2017 HARBOURVEST'S 23 DEALS TOPS IN 3Q 2017

USING DATA SOURCED FROM THE PITCHBOOK PLATFORM







1,129 PRIVATE EQUITY INVESTORS **WITH A DEAL IN 30 2017**

\$196M **MEDIAN PLATFORM**

BUYOUT DEAL SIZE

3Q 2017 GLOBAL BREAKDOWN North **Rest of** Europe **America** World

829 Deals 485 Deals

95 Deals

TOP PE INVESTORS 3Q 2017 (DEALS)

HarbourVest Partners 23 The Carlyle Group 17 KKR 17 Alpinvest Partners 16

Ardian 16 EQT Partners 15

LARGEST DEALS OF 3Q 2017

AWAS AVIATION PANERA BREAD SECONDARY BUYOUT \$7.5B

PUBLIC-TO-PRIVATE \$7.5B

STAPLES PUBLIC-TO-PRIVATE \$6.9B

STADA PUBLIC-TO-PRIVATE €5.4B

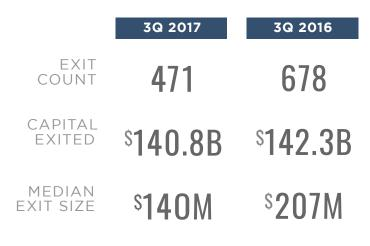
ANNINGTON PE GROWTH \$5.2B

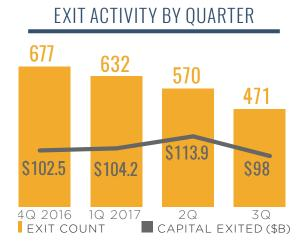
#PitchBook

A LOOK AT GLOBAL PE ACTIVITY IN 3Q 2017

USING DATA SOURCED FROM THE PITCHBOOK PLATFORM

B2B LEADS WAY WITH 171 EXITS IN 3Q 2017







IN 3Q 2017

SECONDARY BUYOUTS IN 3Q 2017

INVESTORS WITH EXITS IN 3Q 2017

3Q 2017 GLOBAL BREAKDOWN North **Rest of Europe** World **America** 442 249 180

Exits

Exits

EXITERS IN 30 2017

TPG CAPITAL

OAKTREE CAPITAL, WARBURG PINCUS, FRANCISCO PARTNERS, LDC, H.I.G. CAPITAL, CLEARLAKE CAPITAL, BAIN CAPITAL

Exits

5

PitchBook is the financial information provider trusted by leading investors, companies and advisors.